DRIVING THE ELECTRIC REVOLUTION

Bruno Vanel Program Director

01 MARKET CONTEXT



Only battery electric vehicles PC + LCV EUROPE = SIM | CHINA = CPCA | REST = JATO CHINA : excluding low speed BEV's **Excludes** BMW i3 REX and Twizy (except for Korea)

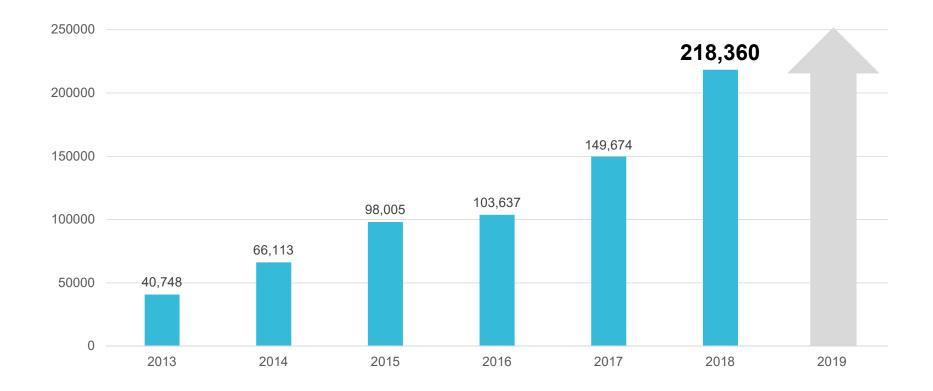
WORLD EV MARKETS



GROUPE RENAULT

3

EUROPEAN EV MARKET



EV WILL BECOME MAINSTREAM

INFRASTRUCTURE & AUTONOMIE

CHARGING SPOTS & RANGE INCREASE

/ Europe: 220k public charging spots end 2020

- / China: > 4M end 2020
- / Range : > 500km real (WLTP) by 2022

COST DOWN

EV TCO COMPETITIVE VS ICE FROM 2020 (FOR RENAULT)

 Battery cost decrease by 30% in USD/kWh vs previous generation

MARKET GROWTH

WORLDWIDE EV MARKET FORECAST CLOSE TO 10%

Average forecast of main analysts for 2025

CHOICE AVAILABLE

> 85% OF NEW CAR SOLD UNDER CAFE REGULATION

 + Purchase Incentives + Growing ICE ban

REGULATION & POLICIES

250 MODELS ANNOUNCED BY OEMS BY 2022

In all car segments (vs. 70 in 2017)



GROUPE RENAULT, ELECTRIC VEHICLES FOR ALL



10 YEARS OF EV EXPERIENCE IN FAVOUR OF ELECTRIC MOBILITY FOR ALL

TECHNICAL EXCELLENCE



ZOE FLINS

e-Motor CLEON





Kangoo Z.E. MAUBEUGE

COMPLETE

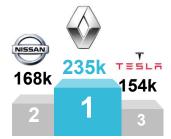
ECOSYSTEMS

Battery pack TECHNOCENTRE



30 000 PEOPLE EV TRAINED 100% TRAINED DEALERS (SALES & AFTER-SALES)

EV LEADER IN EUROPE

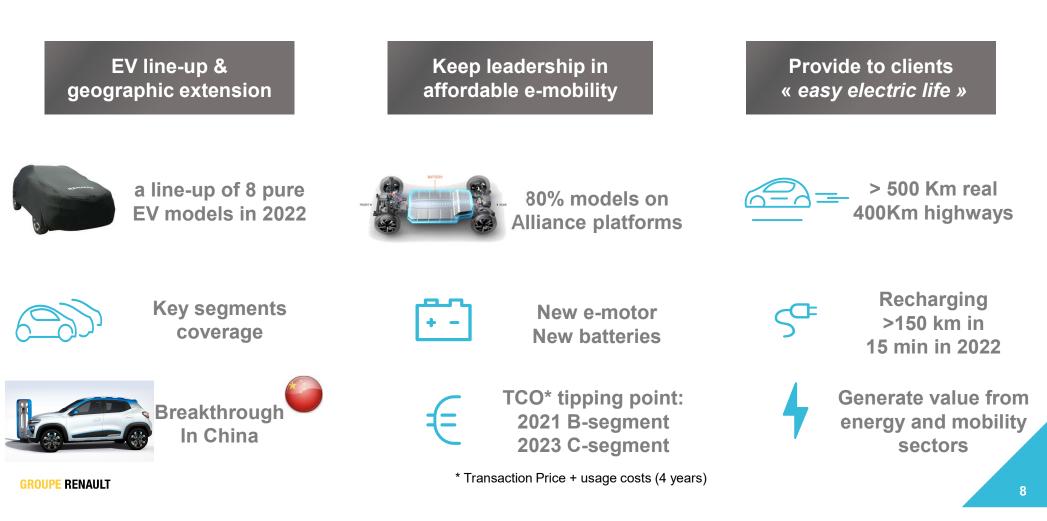


Cumulated total EV sales (YTD 07/2019)

N°1 IN ELECTRIC CARSHARING




ELECTRIC VEHICLES, PROFITABLE CORE BUSINESS FOR THE GROUPE

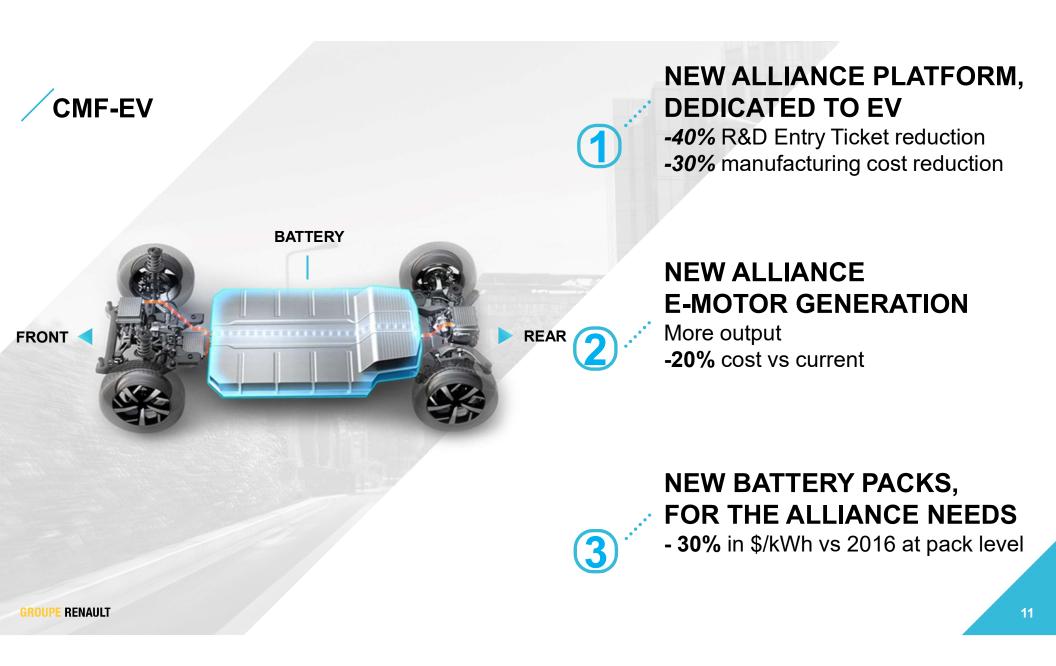


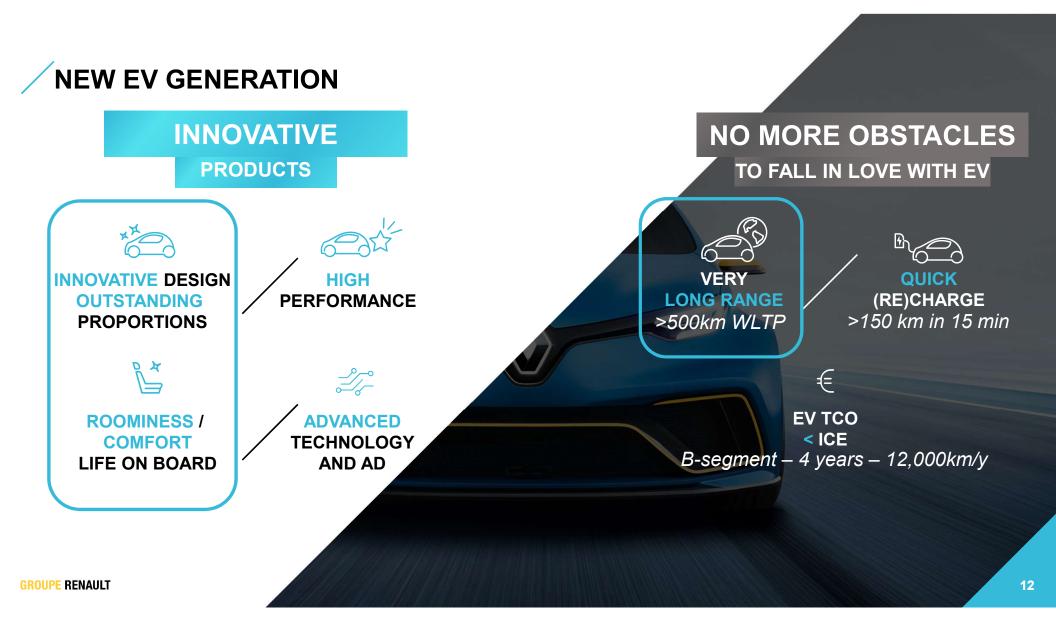
ZOE REMAINS THE BEST SOLD EV SINCE 201

#1 Zoe 160 344 #2 Leaf 142 675 #3 Model S 78 533 #4 13 74 194 #5 Golf 69 453 #6 Kangoo ZE 43 297 #7 Model 3 41 816 #8 Model X 33 061 #9 Fortwo 29 318 ZOE #10 Soul 25 117

EV sales in Europe, full History (JULY 2019)







BUILDING TOMORROW'S ELECTRIC ECOSYSTEM



